An official website of the United States government Here's how you know

This site is being upgraded. It's an early, in-progress version of an improved ESF Transparency Portal.



ESF / ESF Reporting / HEER - 065804601 - - Page 19 - Review

SAINT ELIZABETH UNIVERSITY

HEERF Provisional Annual Report - Year Three

Annual Reporting Period: Jan 1, 2022 - Dec 31, 2022 (Third Annual Report)

Report Annual Submission Date: May 10, 2023

Note: Note

Values on this page may not reflect information submitted by the grantee due to privacy protection suppression.

Expand All

Collapse All

General Information

Institutions must provide complete answers to each question.

- 1) Institutional Identifiers and Contact Information:
- a) Institution Name SAINT ELIZABETH UNIVERSITY

DUNS# 065804601 UEI (SAM) J29MF78RN2M3

b) Identify the applicable OPEID(s) for this annual report:

OPEID 00260000

c) Identify the applicable IPEDS unitid(s) for this annual report:

Unitid 186618

d) For this annual report, please report on these HEERF grant PR/Award Numbers:

PR/Award Number (Program) / Award Amount P425E200120 (Student Aid) / \$2.363.280

F423E20012013tudeHt Ald1/ \$2.303.200

PR/Award Number (Program) / Award Amount P425F200818 (Institutional Portion) / \$3,047,148

P425F200818 (Institutional Portion) / \$3,047,14

PR/Award Number (Program) / Award Amount

P425L200238 (Minority Serving Institutions) / \$346,150

Did you expend all of your HEERF I, II, & III funds available prior to the end of the reporting period, making this your final annual report?

Yes No

If your institution did not expend all available HEERF grant funds by the end of the reporting period, and will not have any HEERF expenditures to report after the current reporting period, please respond "YES" indicating that this will be your final annual report.

Websites

- Reporting on institution websites:
- a) HEERF quarterly reporting webpage URL:

Quarterly Reporting URL

steu.edu/student-life/health-services/coronavirus-information/covid-19-emergency-financial-aid-grants-to-students

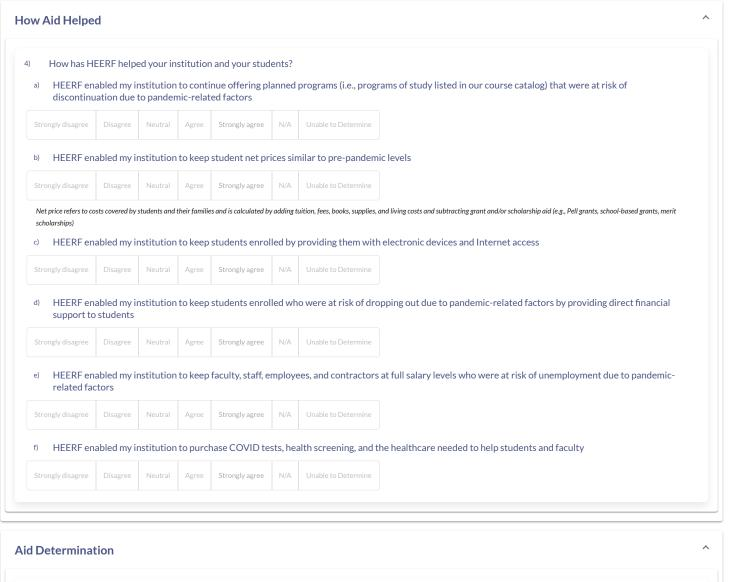
Student and Institutional Portion Reporting: Provide all active website URLs posted by your campus, or by the institution on behalf of your campus(es), as required by the public posting requirement from the May 13, 2021 notice in the Federal Register² for the student and institutional portion including any active URLs that provide archived information.³

Student and Institutional Portion URL

steu.edu/student-life/health-services/coronavirus-information/covid-19-emergency-financial-aid-grants-to-students

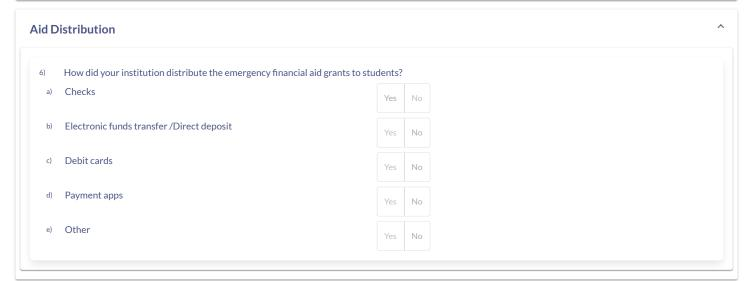
²See https://www.federalregister.gov/d/2021-10196

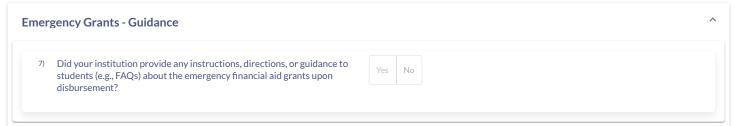
³Include active landing/portal page(s) for quarterly reporting webpage(s). In addition, report any active quarterly reporting webpage(s) not referenced or linked from landing or portal pages including those that were published prior to quarterly reporting guidance (https://www.2.ed.gov/about/offices/list/ope/heerfquarterlyreport2022.pdf)



Determination			
How did your institution determine which students received emergency indicate if any of the following strategies were used at least once during t			
Did you ask students to apply for funds?	Yes	No	
i) Did you use that application to determine the amount of a student's emergency financial aid grant?	Yes	No	
What needs did you prioritize to determine the amount of the studer	nt's award	?	
a) Food	Yes	No	
b) Housing	Yes	No	
c) Course materials (non-technology)	Yes	No	
d) Technology	Yes	No	
e) Health care	Yes	No	
f) Child care	Yes	No	

g) Transportation	Yes No
h) Lost income (e.g., Loss of Employment/Reduced Income)	Yes No
i) Other	Yes No
2) Did your application require students to submit supporting documentation of their needs or difficulty meeting expenses?	Yes No
Did you use any institutional administrative data (pre-existing data that did not come from a HEERF-specific application form) in determining the amount of funds awarded to students?	Yes No
Did your institution use a specific methodology to calculate award amount that is captured in a flowchart, set of equations, a formula, or other documentation?	S Yes No







Number of Undergraduate ₆ full-time ₈ Non-Pell grant recipients ₁₀
260
Number of Undergraduate 6 part-time Pell grant recipients
23
Number of Undergraduate ₆ part-time Non-Pell grant recipients
155
Number of Graduate full-time recipients
243
Number of Graduate part-time recipients
267
Number of Other ₇ recipients
0
Total number of Students
1,436
Number of HEERF Student Recipients – Emergency Grants to Students (unduplicated) How many students received HEERF emergency financial aid grants? (unduplicated across all HEERF sections)
Number of Undergraduate ₆ full-time ₈ Pell grant recipients ₉
262
Number of Undergraduate ₆ full-time ₈ Non-Pell grant recipients ₁₀
148
Number of Undergraduate ₆ part-time Pell grant recipients
10
Number of Undergraduate ₆ part-time Non-Pell grant recipients
18
Number of Graduate full-time recipients
105
Number of Graduate part-time recipients
57
Number of Other ₇ recipients
Total number of Students
600
HEERF (a)(1) Student Aid Portion Amount Disbursed What was the amount disbursed directly to students as Emergency Financial Aid Grants?
Amount disbursed to Undergraduate 6 full-time 8 Pell grant recipients 9
\$ 289,596.00
Amount disbursed to Undergraduate 6 full-time 8 Non-Pell grant recipients 10

\$134.980.00 Amount disbursed to Undergraduate 6 part-time Pell grant recipients \$6,300.00 Amount disbursed to $_6$ part-time Non-Pell grant recipients Amount disbursed to Graduate full-time recipients \$52,350.00 Amount disbursed to Graduate part-time recipients \$26,200.00 Amount disbursed to Other7 recipients \$0.00 Total amount disbursed to Students \$517,235.00 HEERF (a)(1) Student Aid Portion Amount Disbursed What was the amount of Emergency Financial Aid Grants applied to satisfy student's outstanding account balance upon receiving affirmative written consent from students to do so? If funds were not used for this purpose, report \$0. Include only amounts that benefited students who directly received Emergency Financial Aid Grants. Amount disbursed to Undergraduate 6 full-time 8 Pell grant recipients 9 \$21,804.00 Amount disbursed to Undergraduate 6 full-time 8 Non-Pell grant recipients 10 \$38,620.00 Amount disbursed to Undergraduate 6 part-time Pell grant recipients \$2,700.00 $Amount\ disbursed\ to\ Undergraduate_6\ part-time\ Non-Pell\ grant\ recipients$ \$6,791.00 Amount disbursed to Graduate full-time recipients \$21.150.00 Amount disbursed to Graduate part-time recipients \$1370000 Amount disbursed to Other₇ recipients \$0.00 Total amount disbursed to Students \$104,765.00 HEERF (a)(1) Institutional Portion Amount Disbursed What was the amount disbursed directly to students as Emergency Financial Aid Grants? Amount disbursed to Undergraduate 6 full-time 8 Pell grant recipients 9 \$0.00 Amount disbursed to Undergraduate 6 full-time 8 Non-Pell grant recipients 10 \$0.00

Amount disbursed to Undergraduate ₆ part-time Pell grant recipients
\$0.00
Amount disbursed to Undergraduate 6 part-time Non-Pell grant recipients
\$0.00
Amount disbursed to Graduate full-time recipients
\$0.00
Amount disbursed to Graduate part-time recipients
\$0.00
Amount disbursed to Other ₇ recipients
\$0.00
Total amount disbursed to Students
\$0.00
HEERF (a)(1) Institutional Portion Amount Disbursed What was the amount of Emergency Financial Aid Grants applied to satisfy student's outstanding account balances upon receiving affirmative written consent from students to do so? If funds were not used for this purpose, report \$0. Include only amounts that benefited students who directly received Emergency Financial Aid Grants. If funds were used to discharge account balances as lost revenue using institutional funds without affirmative written consent, do not report here, report in 9b as unpaid student accounts receivable or other student account debts.
Amount disbursed to Undergraduate ₆ full-time ₈ Pell grant recipients ₉
\$0.00
Amount disbursed to Undergraduate 6 full-time 8 Non-Pell grant recipients 10
\$0.00
Amount disbursed to Undergraduate ₆ part-time Pell grant recipients \$0.00
Amount disbursed to Undergraduate ₆ part-time Non-Pell grant recipients
\$0.00
Amount disbursed to Graduate full-time recipients
\$0.00
Amount disbursed to Graduate part-time recipients
\$0.00
Amount disbursed to Other ₇ recipients
\$0.00
Total amount disbursed to Students
\$0.00
⁶ For students in both undergraduate and graduate categories, classify as a graduate student. ⁷ Students that are not considered undergraduate or graduate students, for example, non-credit students. ⁸ For students who had multiple enrollment intensities, classify as full-time. ⁹ Designate the student as a Pell grant recipient if the student was a Pell grant recipient at any time within the applicable reporting period. ¹⁰ Includes non-FAFSA filers.

Emergency Grants - (a)(2), (a)(3), and (a)(4) Funds

- What percentage of students received emergency grants and how much did students receive in emergency grants by fund type and student type?

 Note: Institutions must provide complete answers to each question.
- a) Complete the following table:

When IPEDS definitions apply (categories labeled with "(IPEDS categories)" in the form), use the same category for each student that is used to report to IPEDS. For the second and third annual HEERF reports (reporting on calendar years 2021 and 2022 in early 2022 and early 2023 respectively), if a student is not reported to IPEDS, for example because they are not enrolled for credit in courses that could lead to an award, then report that student under "Students not categorized in IPEDS." In the fourth, and fifth annual HEERF reports "Students not categorized in IPEDS" will no longer be an option in the form and institutions will need to track all of their students (regardless of if they would be included in IPEDS enrollment counts) and categorize them using the IPEDS classification methodology

Emergency Financial Aid Grants Awarded to Students: Report only disbursements related to Emergency Financial Aid Grants including using those grants to satisfy outstanding accounts. Any disbursements unrelated to Emergency Financial Aid Grants should not be included in the reported expenditures

HEERF (a)(2) Amount Disbursed (HBCUs, TCCUs, MSIs, and SIP)

What was the amount disbursed directly to students as Emergency Financial Aid Grants?

If funds were not used for this purpose, report \$0.

Amount disbursed to Undergraduate₆ full-time₈ Pell grant recipients₉

\$0.00

Amount disbursed to Undergraduate₆ full-time₈ Non-Pell grant recipients₁₀

\$0.00

Amount disbursed to Undergraduate, part-time Pell grant recipients

\$0.00

Amount disbursed to Undergraduate 6 part-time Non-Pell grant recipients

\$0.00

Amount disbursed to Graduate full-time recipients

\$0.00

Amount disbursed to Graduate part-time recipients

\$0.00

Amount disbursed to Other₇ recipients

\$0.00

Total amount disbursed to Students

\$0.00

HEERF (a)(2) Amount Disbursed (HBCUs, TCCUs, MSIs, and SIP)

What was the amount of Emergency Financial Aid Grants applied to satisfy student's outstanding account balances upon receiving affirmative written consent from students to do so? If funds were not used for this purpose, report \$0. Include only amounts that benefited students who directly received Emergency Financial Aid Grants.

If funds were used to discharge account balances as lost revenue using institutional funds without affirmative written consent, do not report here, report in 9b as unpaid student accounts receivable or other student account debts.

 $Amount\ disbursed\ to\ Undergraduate_6\ full-time_8\ Pell\ grant\ recipients_9$

\$0.00

Amount disbursed to $Undergraduate_6$ full-time₈ Non-Pell grant recipients₁₀

\$0.00

Amount disbursed to Undergraduate $_6$ part-time Pell grant recipients

\$0.00

Amount disbursed to Undergraduate 6 part-time Non-Pell grant recipients

\$0.00

Amount disbursed to Graduate full-time recipients

\$ 0.00

Amount disbursed to Graduate part-time recipients

\$0.00

Amount disbursed to Other₇ recipients

\$0.00

Total amount disbursed to Students

\$0.00

Emergency Grants - Min/Max, Calculated Totals, and Averages

-

- 8) What percentage of students received emergency grants and how much did students receive in emergency grants by fund type and student type?

 Note: Institutions must provide complete answers to each question.
- a) Complete the following table:

When IPEDS definitions apply (categories labeled with "(IPEDS categories)" in the form), use the same category for each student that is used to report to IPEDS. For the second and third annual HEERF reports (reporting on calendar years 2021 and 2022 in early 2022 and early 2023 respectively), if a student is not reported to IPEDS, for example because they are not enrolled for credit in courses that could lead to an award, then report that student under "Students not categorized in IPEDS." In the third, fourth, and fifth annual HEERF reports "Students not categorized in IPEDS" will no longer be an option in the form and institutions will need to track all of their students (regardless of if they would be included in IPEDS enrollment counts) and categorize them using the IPEDS classification methodology

Emergency Financial Aid Grants Awarded to Students: Report only disbursements related to Emergency Financial Aid Grants including using those grants to satisfy outstanding accounts. Any disbursements unrelated to Emergency Financial Aid Grants should not be included in the reported expenditures

Minimum and maximum award

Minimum (non-zero amount) combined (combined across HEERF funds) amount awarded to any one student who received any HEERF funds.

Amount disbursed to Undergraduate₆ full-time₈ Pell grant recipients₉

\$700.00

Amount disbursed to Undergraduate $_6$ full-time $_8$ Non-Pell grant recipients $_{10}$

\$ 700.00

Amount disbursed to Undergraduate, part-time Pell grant recipients

\$700.00

Amount disbursed to Undergraduate 6 part-time Non-Pell grant recipients

\$ 700.00

 $\label{lem:condition} Amount \ disbursed \ to \ Graduate \ full-time \ recipients$

\$700.00

Amount disbursed to Graduate part-time recipients

\$700.00

 $Amount\ disbursed\ to\ Other_7\ recipients$

\$0.00

Overall Minimum

\$700.00

Minimum and maximum award

 $^{^6}$ For students in both undergraduate and graduate categories, classify as a graduate student.

 $^{^{7}} Students\ that\ are\ not\ considered\ undergraduate\ or\ graduate\ students, for\ example,\ non-credit\ students.$

 $^{^{8}\}mbox{For students}$ who had multiple enrollment intensities, classify as full-time.

 $^{^{9}}$ Designate the student as a Pell grant recipient if the student was a Pell grant recipient at any time within the applicable reporting period.

¹⁰Includes non-FAFSA filers.

 $^{^{13}}$ Do NOT include funds from the Institutional Resilience and Expanded Postsecondary Opportunity (IREPO) funds as part of this annual performance report.

 $Maximum \ combined \ (combined \ across \ HEERF \ funds) \ amount \ awarded \ to \ any \ one \ student \ who \ received \ any \ HEERF \ funds.$ Amount disbursed to Undergraduate₆ full-time₈ Pell grant recipients₉ \$1,200.00 Amount disbursed to Undergraduate $_6$ full-time $_8$ Non-Pell grant recipients $_{10}$ Amount disbursed to Undergraduate₆ part-time Pell grant recipients \$ 1,200.00 Amount disbursed to Undergraduate₆ part-time Non-Pell grant recipients \$ 1,200.00 Amount disbursed to Graduate full-time recipients \$700.00 Amount disbursed to Graduate part-time recipients \$700.00 Amount disbursed to Other₇ recipients \$0.00 Overall Maximum \$1,200.00 HEERF Amount of Grants Disbursed What was the amount of grants disbursed to students through all HEERF funds? Amount disbursed to Undergraduate₆ full-time₈ Pell grant recipients₉ \$311,400.00 Amount disbursed to $Undergraduate_6$ full-time₈ Non-Pell grant recipients₁₀ \$173,600.00 Amount disbursed to Undergraduate₆ part-time Pell grant recipients \$9,000.00 Amount disbursed to Undergraduate₆ part-time Non-Pell grant recipients \$14,600.00 Amount disbursed to Graduate full-time recipients \$73,500.00 Amount disbursed to Graduate part-time recipients \$39,900.00 Amount disbursed to Other₇ recipients \$0.00 Total amount disbursed to Students \$622,000.00 Average HEERF Amount Awarded Among students who received HEERF emergency financial aid grants, what was the average award amount per student? Amount disbursed to Undergraduate, full-time, Pell grant recipients,

\$1.188.55 Amount disbursed to Undergraduate full-time Non-Pell grant recipients 10 \$1.172.97 Amount disbursed to Undergraduate₆ part-time Pell grant recipients \$900.00 Amount disbursed to Undergraduate 6 part-time Non-Pell grant recipients Amount disbursed to Graduate full-time recipients \$700.00 Amount disbursed to Graduate part-time recipients \$700.00 Amount disbursed to Other₇ recipients Total amount disbursed to Students \$1,036.67 ⁶For students in both undergraduate and graduate categories, classify as a graduate student. ⁷Students that are not considered undergraduate or graduate students, for example, non-credit students. $^8\mbox{For students}$ who had multiple enrollment intensities, classify as full-time.

Emergency Grants - Title IV

¹⁰Includes non-FAFSA filers.

8) What percentage of students received emergency grants and how much did students receive in emergency grants by fund type and student type? Note: Institutions must provide complete answers to each question.

 9 Designate the student as a Pell grant recipient if the student was a Pell grant recipient at any time within the applicable reporting period.

b) Among the students enrolled in your institution, how many were NOT Title IV eligible throughout their enrollment during the reporting period? Enrolled Students Not Eligible 742

Based on the Department's Final Regulations issued on May 14, 2021 (86 FR 26608, available at https://www.federalregister.gov/d/2021-10190), students are not required to be eligible for Title IV student financial aid in order to receive HEERF emergency financial aid grants. Title IV eligibility for this question is based on the number of students for whom the institution has received an Institutional Student Information Record (ISIR) plus the number of students who completed any alternative form developed by the institution. In reporting these data, students should be classified as Title IV eligible if they were determined to be Title IV eligible at any point during the reporting period.

- The percentage of students enrolled in your institution who were NOT Title IV eligible throughout their enrollment during the reporting period is Percentage of Enrolled Students Not Eligible 51.67%
- c) Among students who received emergency financial aid grants, how many were NOT Title IV eligible throughout their enrollment during the reporting period? Students Not Eligible Who Received Grants 339
 - The percentage of students who received emergency financial aid grants who were not Title IV eligible throughout their enrollment during the reporting period is Percentage of Students Not Eligible Who Received Grants 56,50%

Emergency Grants - Race/Ethnicity

8) What percentage of students received emergency grants and how much did students receive in emergency grants by fund type and student type? Note: Institutions must provide complete answers to each question.

American Indian or Alaska Native Frontled students who received at least one Emergency Financial Aid Grants (unduplicated) What was the total amount of Emergency Financial Aid Grants disbursed to students through all HEERF funds? \$ Average HEERF Amount Awarded Asian Enrolled students count (unduplicated) \$2 Number of students who received at least one Emergency Financial Aid Grants disbursed to students through all HEERF funds? \$ 19 Number of students who received at least one Emergency Financial Aid Grants disbursed to students through all HEERF funds? \$ 19 Number of students who received at least one Emergency Financial Aid Grants disbursed to students through all HEERF funds? \$ 19 Number of students who received at least one Emergency Financial Aid Grants disbursed to students through all HEERF funds? \$ 20 Number of students who received at least one Emergency Financial Aid Grants (unduplicated) \$ 20 What was the total amount of Emergency Financial Aid Grants disbursed to students through all HEERF funds? \$ 202/20020 Average HEERF Amount Awarded \$ 1,157,248 Hispanic/Latino Frontled students who received at least one Emergency Financial Aid Grants (unduplicated) \$ 20 Number of students who received at least one Emergency Financial Aid Grants (unduplicated) \$ 20 Number of students who received at least one Emergency Financial Aid Grants (unduplicated) \$ 20 Number of students who received at least one Emergency Financial Aid Grants (unduplicated) \$ 20 Number of students who received at least one Emergency Financial Aid Grants (unduplicated) \$ 20 Number of students who received at least one Emergency Financial Aid Grants (unduplicated) \$ 20 Number of students who received at least one Emergency Financial Aid Grants (unduplicated) \$ 20 Number of students who received at least one Emergency Financial Aid Grants (unduplicated)	d) What number of students were enrolled, what number received emergency grants, and how much grant aid did the students receive by IPEDS race/ethnicity categories?
Number of students who received at least one Energency Financial Aid Grants disbursed to students through all HEERF funds? S Average HEERF Amount Awarded Asian Enrolled student count funduplicated) 53 Number of students who received at least one Energency Financial Aid Grants disbursed to students through all HEERF funds? 54 What was the total amount of Energency Financial Aid Grants disbursed to students through all HEERF funds? 55 19720000 Average HEERF Amount Awarded 8708810 Runtber of students who received at least one Energency Financial Aid Grants disbursed to students through all HEERF funds? 51270010 Average HEERF Amount Awarded 922 Number of students who received at least one Energency Financial Aid Grants disbursed to students through all HEERF funds? 520 Average HEERF Amount Awarded 521 What was the total amount of Emergency Financial Aid Grants disbursed to students through all HEERF funds? 520 Average HEERF Amount Awarded 53 Average HEERF Amount of Emergency Financial Aid Grants disbursed to students through all HEERF funds? 520 Average HEERF Amount Awarded 53 Average HEERF Amount Awarded 54 Li17 58 Hispanic/Latino Enrolled students who received at least one Emergency Financial Aid Grants disbursed to students through all HEERF funds? 53 Total Amount Awarded 54 Li17 58 What was the total amount of Emergency Financial Aid Grants disbursed to students through all HEERF funds? 54 Little Amount Awarded 55 Little Amount Awarded 56 Little Amount Awarded 57 Little Amount Awarded 58 Little Amount Awarded 59 Little Amount Awarded 59 Little Amount Awarded 59 Little Amount Awarded 50 Little Amount Awarded 50 Little Amount Awarded 51 Little Amount Awarded 51 Little Amount Awarded 52 Little Amount Awarded 53 Little Amount Awarded 54 Little Amount Awarded 55 Little Amount Awarded 56 Little Amount Awarded 57 Little Amount Awarded 58 Little Amount Awarded 59 Little Amount Awarded 50 Little Amount Awarded 50 Little Amount Awarded 51 Little Amount Awarded 51 Litt	American Indian or Alaska Native
Number of students who received at least one Emergency Financial Aid Grants (unduplicated) What was the total amount of Emergency Financial Aid Grants disbursed to students through all HEERF funds? Average HEERF Amount Awarded Asian Enrolled student count (unduplicated) 53 Number of students who received at least one Emergency Financial Aid Grants (unduplicated) 21 What was the total amount of Emergency Financial Aid Grants disbursed to students through all HEERF funds? \$ 19700.00 Average HEERF Amount Awarded \$ 1922 Black or African American Enrolled students count (unduplicated) 372 What was the total amount of Emergency Financial Aid Grants disbursed to students through all HEERF funds? \$ 200,000.00 Average HEERF Amount Awarded \$ 1922 What was the total amount of Emergency Financial Aid Grants disbursed to students through all HEERF funds? \$ 200,000.00 Average HEERF Amount Awarded \$ 1,117.58 Hispanic/Latino Errolled student count (unduplicated) 200 Number of students who received at least one Emergency Financial Aid Grant (unduplicated) 201 Number of students who received at least one Emergency Financial Aid Grants (unduplicated) 202 Number of students who received at least one Emergency Financial Aid Grants (unduplicated) 203 Number of students who received at least one Emergency Financial Aid Grants (unduplicated) 204 Number of students who received at least one Emergency Financial Aid Grants (unduplicated) 205 Number of students who received at least one Emergency Financial Aid Grants (unduplicated) 206 Number of students who received at least one Emergency Financial Aid Grants (unduplicated) 207 Number of students who received at least one Emergency Financial Aid Grants (unduplicated) 208 Number of students who received at least one Emergency Financial Aid Grants (unduplicated) 209 Number of students who received at least one Emergency Financial Aid Grants (unduplicated)	Enrolled student count (unduplicated)
What was the total amount of Emergency Financial Aid Grants disbursed to students through all HEERF funds? \$ Average HEERF Amount Awarded Asian Enrolled student count (unduplicated) \$3 Number of students who received at least one Emergency Financial Aid Grant (unduplicated) 21 What was the total amount of Emergency Financial Aid Grants disbursed to students through all HEERF funds? \$197,000 Average HEERF Amount Awarded \$200,000 Black or African American Enrolled student count (unduplicated) 392 Number of students who received at least one Emergency Financial Aid Grants disbursed to students through all HEERF funds? \$200,000 Average HEERF Amount Awarded \$201,1758 Hispanic/Latino Enrolled student count (unduplicated) 200 Number of students who received at least one Emergency Financial Aid Grant (unduplicated) 210 Number of students own funduplicated) 221 What was the total amount of Emergency Financial Aid Grants disbursed to students through all HEERF funds? *** *** *** *** *** ** ** **	9
Asian Enrolled student count (unduplicated) 53 Number of students who received at least one Emergency Financial Aid Grant (unduplicated) 21 What was the total amount of Emergency Financial Aid Grants disbursed to students through all HEERF funds? 51970000 Average HEERF Amount Awarded 52000 Black or African American Enrolled student count (unduplicated) 322 Number of students who received at least one Emergency Financial Aid Grants disbursed to students through all HEERF funds? 5100000 Average HEERF Amount Awarded 51117.58 Hispanic/Latino Enrolled student count (unduplicated) 220 Number of students who received at least one Emergency Financial Aid Grants disbursed to students through all HEERF funds? 5200,40000 Average HEERF Amount Awarded 51117.58 Hispanic/Latino Enrolled student count (unduplicated) 220 Number of students who received at least one Emergency Financial Aid Grant (unduplicated) 511 510 Number of students who received at least one Emergency Financial Aid Grant (unduplicated) 511 What was the total amount of Emergency Financial Aid Grants disbursed to students through all HEERF funds? 5101 Enrolled student count (unduplicated) 520 Number of students who received at least one Emergency Financial Aid Grant (unduplicated) 511 What was the total amount of Emergency Financial Aid Grants disbursed to students through all HEERF funds?	Number of students who received at least one Emergency Financial Aid Grant (unduplicated)
Asian Enrolled student count (unduplicated) 53 Number of students who received at least one Emergency Financial Aid Grant (unduplicated) 21 What was the total amount of Emergency Financial Aid Grants disbursed to students through all HEERF funds? 51970000 Average HEERF Amount Awarded 52000 Black or African American Enrolled student count (unduplicated) 322 Number of students who received at least one Emergency Financial Aid Grants disbursed to students through all HEERF funds? 5100000 Average HEERF Amount Awarded 51117.58 Hispanic/Latino Enrolled student count (unduplicated) 220 Number of students who received at least one Emergency Financial Aid Grants disbursed to students through all HEERF funds? 5200,40000 Average HEERF Amount Awarded 51117.58 Hispanic/Latino Enrolled student count (unduplicated) 220 Number of students who received at least one Emergency Financial Aid Grant (unduplicated) 511 510 Number of students who received at least one Emergency Financial Aid Grant (unduplicated) 511 What was the total amount of Emergency Financial Aid Grants disbursed to students through all HEERF funds? 5101 Enrolled student count (unduplicated) 520 Number of students who received at least one Emergency Financial Aid Grant (unduplicated) 511 What was the total amount of Emergency Financial Aid Grants disbursed to students through all HEERF funds?	
Asian Enrolled student count (unduplicated) 53 Number of students who received at least one Emergency Financial Aid Grant (unduplicated) 21 What was the total amount of Emergency Financial Aid Grants disbursed to students through all HEERF funds? 5370000 Average HEERF Amount Awarded 5783.00 Black or African American Enrolled student count (unduplicated) 382 Number of students who received at least one Emergency Financial Aid Grant (unduplicated) 182 What was the total amount of Emergency Financial Aid Grants disbursed to students through all HEERF funds? \$2034000 Average HEERF Amount Awarded \$1.1175 Enrolled student count (unduplicated) 382 What was the total amount of Emergency Financial Aid Grants disbursed to students through all HEERF funds? \$2034000 Average HEERF Amount Awarded \$1.1175 Enrolled student count (unduplicated) 290 Number of students who received at least one Emergency Financial Aid Grant (unduplicated) 151 What was the total amount of Emergency Financial Aid Grants disbursed to students through all HEERF funds?	What was the total amount of Emergency Financial Aid Grants disbursed to students through all HEERF funds?
Asian Enrolled student count (unduplicated) 53 Number of students who received at least one Emergency Financial Aid Grant (unduplicated) 21 What was the total amount of Emergency Financial Aid Grants disbursed to students through all HEERF funds? 51970000 Average HEERF Amount Avarded 5938.10 Black or African American Enrolled student count (unduplicated) 392 Number of students who received at least one Emergency Financial Aid Grants disbursed to students through all HEERF funds? \$205,400.00 Average HEERF Amount Avarded \$1,117.58 Hispanic/Latino Enrolled student count (unduplicated) 270 Number of students who received at least one Emergency Financial Aid Grants (unduplicated) 151 What was the total amount of Emergency Financial Aid Grants (unduplicated) 152 What was the student count (unduplicated) 270 Number of students who received at least one Emergency Financial Aid Grant (unduplicated) 151 What was the total amount of Emergency Financial Aid Grants (unduplicated) 151	\$
Asian Enrolled student count (unduplicated) 53 Number of students who received at least one Emergency Financial Aid Grant (unduplicated) 21 What was the total amount of Emergency Financial Aid Grants disbursed to students through all HEERF funds? 51970000 Average HEERF Amount Avarded 5938.10 Black or African American Enrolled student count (unduplicated) 392 Number of students who received at least one Emergency Financial Aid Grants disbursed to students through all HEERF funds? \$205,400.00 Average HEERF Amount Avarded \$1,117.58 Hispanic/Latino Enrolled student count (unduplicated) 270 Number of students who received at least one Emergency Financial Aid Grants (unduplicated) 151 What was the total amount of Emergency Financial Aid Grants (unduplicated) 152 What was the student count (unduplicated) 270 Number of students who received at least one Emergency Financial Aid Grant (unduplicated) 151 What was the total amount of Emergency Financial Aid Grants (unduplicated) 151	Average HEERF Amount Awarded
Enrolled student count (unduplicated) 53 Number of students who received at least one Emergency Financial Aid Grant (unduplicated) 21 What was the total amount of Emergency Financial Aid Grants disbursed to students through all HEERF funds? \$19,700,00 Average HEERF Amount Awarded \$788,10 Black or African American Enrolled student count (unduplicated) 372 Number of students who received at least one Emergency Financial Aid Grants (unduplicated) 182 What was the total amount of Emergency Financial Aid Grants disbursed to students through all HEERF funds? \$203,400,00 Average HEERF Amount Awarded \$1,117,58 Hispanic/Latino Enrolled student count (unduplicated) 270 Number of students who received at least one Emergency Financial Aid Grant (unduplicated) 151 What was the total amount of Emergency Financial Aid Grants disbursed to students through all HEERF funds?	
Enrolled student count (unduplicated) 53 Number of students who received at least one Emergency Financial Aid Grant (unduplicated) 21 What was the total amount of Emergency Financial Aid Grants disbursed to students through all HEERF funds? \$19,700,00 Average HEERF Amount Awarded \$788,10 Black or African American Enrolled student count (unduplicated) 372 Number of students who received at least one Emergency Financial Aid Grants (unduplicated) 182 What was the total amount of Emergency Financial Aid Grants disbursed to students through all HEERF funds? \$203,400,00 Average HEERF Amount Awarded \$1,117,58 Hispanic/Latino Enrolled student count (unduplicated) 270 Number of students who received at least one Emergency Financial Aid Grant (unduplicated) 151 What was the total amount of Emergency Financial Aid Grants disbursed to students through all HEERF funds?	
Number of students who received at least one Emergency Financial Aid Grants (unduplicated) 21 What was the total amount of Emergency Financial Aid Grants disbursed to students through all HEERF funds? \$19,70000 Average HEERF Amount Awarded \$788,10 Black or African American Enrolled student count (unduplicated) 372 Number of students who received at least one Emergency Financial Aid Grant (unduplicated) 482 What was the total amount of Emergency Financial Aid Grants disbursed to students through all HEERF funds? \$203,400,000 Average HEERF Amount Awarded \$1,117,58 Hispanic/Latino Enrolled student count (unduplicated) 270 Number of students who received at least one Emergency Financial Aid Grants (unduplicated) 151 What was the total amount of Emergency Financial Aid Grants disbursed to students through all HEERF funds?	Asian
Number of students who received at least one Emergency Financial Aid Grant (unduplicated) 21 What was the total amount of Emergency Financial Aid Grants disbursed to students through all HEERF funds? \$19,700,00 Average HEERF Amount Awarded \$938.10 Black or African American Enrolled student count (unduplicated) 392 Number of students who received at least one Emergency Financial Aid Grant (unduplicated) 182 What was the total amount of Emergency Financial Aid Grants disbursed to students through all HEERF funds? \$203,400,00 Average HEERF Amount Awarded \$1,117.58 Hispanic/Latino Enrolled student count (unduplicated) 290 Number of students who received at least one Emergency Financial Aid Grant (unduplicated) 151 What was the total amount of Emergency Financial Aid Grants disbursed to students through all HEERF funds?	
What was the total amount of Emergency Financial Aid Grants disbursed to students through all HEERF funds? \$19,700,00 Average HEERF Amount Awarded \$938.10 Black or African American Enrolled student count (unduplicated) 392 Number of students who received at least one Emergency Financial Aid Grant (unduplicated) 182 What was the total amount of Emergency Financial Aid Grants disbursed to students through all HEERF funds? \$203,400,00 Average HEERF Amount Awarded \$1,117.58 Hispanic/Latino Enrolled student count (unduplicated) 290 Number of students who received at least one Emergency Financial Aid Grant (unduplicated) 151 What was the total amount of Emergency Financial Aid Grants disbursed to students through all HEERF funds?	53
What was the total amount of Emergency Financial Aid Grants disbursed to students through all HEERF funds? \$19,700,00 Average HEERF Amount Awarded \$938.10 Black or African American Enrolled student count (unduplicated) 392 Number of students who received at least one Emergency Financial Aid Grant (unduplicated) 182 What was the total amount of Emergency Financial Aid Grants disbursed to students through all HEERF funds? \$203,400,00 Average HEERF Amount Awarded \$1.117.58 Hispanic/Latino Enrolled student count (unduplicated) 290 Number of students who received at least one Emergency Financial Aid Grant (unduplicated) 151 What was the total amount of Emergency Financial Aid Grants disbursed to students through all HEERF funds?	Number of students who received at least one Emergency Financial Aid Grant (unduplicated)
\$1970000 Average HEERF Amount Awarded \$938.10 Black or African American Enrolled student count (unduplicated) 392 Number of students who received at least one Emergency Financial Aid Grant (unduplicated) 182 What was the total amount of Emergency Financial Aid Grants disbursed to students through all HEERF funds? \$203.400.00 Average HEERF Amount Awarded \$1.117.58 Hispanic/Latino Enrolled student count (unduplicated) 290 Number of students who received at least one Emergency Financial Aid Grant (unduplicated) 151 What was the total amount of Emergency Financial Aid Grants disbursed to students through all HEERF funds?	21
Average HEERF Amount Awarded \$938.10 Black or African American Enrolled student count (unduplicated) 392 Number of students who received at least one Emergency Financial Aid Grant (unduplicated) 182 What was the total amount of Emergency Financial Aid Grants disbursed to students through all HEERF funds? \$203.400.00 Average HEERF Amount Awarded \$1.117.58 Hispanic/Latino Enrolled student count (unduplicated) 290 Number of students who received at least one Emergency Financial Aid Grant (unduplicated) 151 What was the total amount of Emergency Financial Aid Grants disbursed to students through all HEERF funds?	What was the total amount of Emergency Financial Aid Grants disbursed to students through all HEERF funds?
Black or African American Enrolled student count (unduplicated) 392 Number of students who received at least one Emergency Financial Aid Grant (unduplicated) 182 What was the total amount of Emergency Financial Aid Grants disbursed to students through all HEERF funds? \$203,400,00 Average HEERF Amount Awarded \$1,117,58 Hispanic/Latino Enrolled student count (unduplicated) 290 Number of students who received at least one Emergency Financial Aid Grants (unduplicated) 151 What was the total amount of Emergency Financial Aid Grants disbursed to students through all HEERF funds?	\$19,700.00
Black or African American Enrolled student count (unduplicated) 392 Number of students who received at least one Emergency Financial Aid Grant (unduplicated) 182 What was the total amount of Emergency Financial Aid Grants disbursed to students through all HEERF funds? \$203,400,00 Average HEERF Amount Awarded \$1,117.58 Hispanic/Latino Enrolled student count (unduplicated) 290 Number of students who received at least one Emergency Financial Aid Grant (unduplicated) 151 What was the total amount of Emergency Financial Aid Grants disbursed to students through all HEERF funds?	Average HEERF Amount Awarded
Enrolled student count (unduplicated) 392 Number of students who received at least one Emergency Financial Aid Grant (unduplicated) 182 What was the total amount of Emergency Financial Aid Grants disbursed to students through all HEERF funds? \$ 203,400.00 Average HEERF Amount Awarded \$1.117.58 Hispanic/Latino Enrolled student count (unduplicated) 290 Number of students who received at least one Emergency Financial Aid Grant (unduplicated) 151 What was the total amount of Emergency Financial Aid Grants disbursed to students through all HEERF funds?	\$938.10
Enrolled student count (unduplicated) 392 Number of students who received at least one Emergency Financial Aid Grant (unduplicated) 182 What was the total amount of Emergency Financial Aid Grants disbursed to students through all HEERF funds? \$ 203,400.00 Average HEERF Amount Awarded \$1.117.58 Hispanic/Latino Enrolled student count (unduplicated) 290 Number of students who received at least one Emergency Financial Aid Grant (unduplicated) 151 What was the total amount of Emergency Financial Aid Grants disbursed to students through all HEERF funds?	
Number of students who received at least one Emergency Financial Aid Grant (unduplicated) 182 What was the total amount of Emergency Financial Aid Grants disbursed to students through all HEERF funds? \$203,400.00 Average HEERF Amount Awarded \$1,117.58 Hispanic/Latino Enrolled student count (unduplicated) 290 Number of students who received at least one Emergency Financial Aid Grant (unduplicated) 151 What was the total amount of Emergency Financial Aid Grants disbursed to students through all HEERF funds?	
Number of students who received at least one Emergency Financial Aid Grant (unduplicated) 182 What was the total amount of Emergency Financial Aid Grants disbursed to students through all HEERF funds? \$ 203,400.00 Average HEERF Amount Awarded \$ 1,117.58 Hispanic/Latino Enrolled student count (unduplicated) 290 Number of students who received at least one Emergency Financial Aid Grant (unduplicated) 151 What was the total amount of Emergency Financial Aid Grants disbursed to students through all HEERF funds?	
What was the total amount of Emergency Financial Aid Grants disbursed to students through all HEERF funds? \$ 203,400.00 Average HEERF Amount Awarded \$1.117.58 Hispanic/Latino Enrolled student count (unduplicated) 290 Number of students who received at least one Emergency Financial Aid Grant (unduplicated) 151 What was the total amount of Emergency Financial Aid Grants disbursed to students through all HEERF funds?	
What was the total amount of Emergency Financial Aid Grants disbursed to students through all HEERF funds? \$203,400.00 Average HEERF Amount Awarded \$1,117.58 Hispanic/Latino Enrolled student count (unduplicated) 290 Number of students who received at least one Emergency Financial Aid Grant (unduplicated) 151 What was the total amount of Emergency Financial Aid Grants disbursed to students through all HEERF funds?	
\$203,400.00 Average HEERF Amount Awarded \$1,117.58 Hispanic/Latino Enrolled student count (unduplicated) 290 Number of students who received at least one Emergency Financial Aid Grant (unduplicated) 151 What was the total amount of Emergency Financial Aid Grants disbursed to students through all HEERF funds?	102
Average HEERF Amount Awarded \$1,117.58 Hispanic/Latino Enrolled student count (unduplicated) 290 Number of students who received at least one Emergency Financial Aid Grant (unduplicated) 151 What was the total amount of Emergency Financial Aid Grants disbursed to students through all HEERF funds?	
\$1,117.58 Hispanic/Latino Enrolled student count (unduplicated) 290 Number of students who received at least one Emergency Financial Aid Grant (unduplicated) 151 What was the total amount of Emergency Financial Aid Grants disbursed to students through all HEERF funds?	\$203,400.00
Hispanic/Latino Enrolled student count (unduplicated) 290 Number of students who received at least one Emergency Financial Aid Grant (unduplicated) 151 What was the total amount of Emergency Financial Aid Grants disbursed to students through all HEERF funds?	Average HEERF Amount Awarded
Enrolled student count (unduplicated) 290 Number of students who received at least one Emergency Financial Aid Grant (unduplicated) 151 What was the total amount of Emergency Financial Aid Grants disbursed to students through all HEERF funds?	\$1,117.58
Enrolled student count (unduplicated) 290 Number of students who received at least one Emergency Financial Aid Grant (unduplicated) 151 What was the total amount of Emergency Financial Aid Grants disbursed to students through all HEERF funds?	Hispanic/Latino
Number of students who received at least one Emergency Financial Aid Grant (unduplicated) 151 What was the total amount of Emergency Financial Aid Grants disbursed to students through all HEERF funds?	
What was the total amount of Emergency Financial Aid Grants disbursed to students through all HEERF funds?	290
What was the total amount of Emergency Financial Aid Grants disbursed to students through all HEERF funds?	Number of students who received at least one Emergency Financial Aid Grant (unduplicated)
	What was the total amount of Emergency Financial Aid Grants disbursed to students through all HEEDE funds?
	\$161,200.00

Average HEERF Amount Awarded
\$1,067.55
Native Hawaiian or Other Pacific Islander
Enrolled student count (unduplicated)
Number of students who received at least one Emergency Financial Aid Grant (unduplicated)
What was the total amount of Emergency Financial Aid Grants disbursed to students through all HEERF funds?
\$
Average HEERF Amount Awarded
Average meers Amount Awarded
White
Enrolled student count (unduplicated)
442
Number of students who received at least one Emergency Financial Aid Grant (unduplicated)
159
What was the total amount of Emergency Financial Aid Grants disbursed to students through all HEERF funds?
\$154,800.00
Average HEERF Amount Awarded
\$973.58
Two or more races Enrolled student count (unduplicated)
23
Number of students who received at least one Emergency Financial Aid Grant (unduplicated)
14
What was the total amount of Emergency Financial Aid Grants disbursed to students through all HEERF funds?
\$14,300.00
Average HEERF Amount Awarded
\$1,021.43
Race/ethnicity unknown
Enrolled student count (unduplicated)
199
Number of students who received at least one Emergency Financial Aid Grant (unduplicated)
52

	ount of Emergency Financial Aid Grants disbursed to students through all HEERF funds?
\$ 46,400.00	
Average HEERF Amou	nt Awarded
\$892.31	
Nonresident alien	
Enrolled student count	(unduplicated)
22	
Number of students w	no received at least one Emergency Financial Aid Grant (unduplicated)
14	
What was the total am	ount of Emergency Financial Aid Grants disbursed to students through all HEERF funds?
\$ 14,800.00	
Average HEERF Amou	nt Awarded
\$1,057.14	
Students not categ	gorized in IPEDS
Enrolled student count	(unduplicated)
Number of students w	no received at least one Emergency Financial Aid Grant (unduplicated)
What was the total am	ount of Emergency Financial Aid Grants disbursed to students through all HEERF funds?
\$	
Average HEERF Amou	nt Awarded

Emergency Grants - Gender and Age

- What percentage of students received emergency grants and how much did students receive in emergency grants by fund type and student type?

 Note: Institutions must provide complete answers to each question.
- e) What number of students were enrolled, what number received emergency grants, and how much grant aid did the students receive by IPEDS gender categories?

Men

Enrolled student count (unduplicated)

429

Number of students who received at least one Emergency Financial Aid Grant (unduplicated)

What was the total amount of grants disbursed to students through all HEERF funds?

\$

Average HEERF Amount Awarded

Women
Enrolled student count (unduplicated)
1,003
1,005
Number of students who received at least one Emergency Financial Aid Grant (unduplicated)
410
What was the total amount of grants disbursed to students through all HEERF funds?
\$409,000.00
\$407,000,00
Average HEERF Amount Awarded
\$997.56
Students not categorized in IPEDS
Enrolled student count (unduplicated)
4
Number of students who received at least one Emergency Financial Aid Grant (unduplicated)
What was the total amount of grants disbursed to students through all HEERF funds?
\$
Average HEERF Amount Awarded
f) What number of students were enrolled, what number received emergency grants and how much grant aid did the students receive by IPEDS age categories?
Institutions should follow IPEDS Fall enrollment guidelines (https://nces.ed.gov/ipeds/use-the-data/survey-components/8/fall-enrollment) for when to capture a student's age. For example, institutions operating on a traditional academic year calendar (semester, trimester, quarter, or 4-1-4) report Fall enrollment as of the institution's official fall reporting date or October 15. Institutions operating on a calendar that differs by program or that enrolls
students on a continuous basis (referred to as program reporters) report Fall enrollment as students enrolled any time during the period August 1 and October 31.
Ages 25 and older
Enrolled student count (unduplicated)
Number of students who received at least one Emergency Financial Aid Grant (unduplicated)
What was the total amount of grants disbursed to students through all HEERF funds?
\$
Average HEERF Amount Awarded
Acces 24 and June 1997
Ages 24 and younger
Enrolled student count (unduplicated)
842
Number of students who received at least one Emergency Financial Aid Grant (unduplicated)

Institutional Expenditures

What was the total amount of grants disbursed to students through all HEERF funds?

\$495,500,00

Average HEERF Amount Awarded
\$1,139,08

Age not available in administrative records (e.g., IPEDS, FAFSA, etc.)

Enrolled student count (unduplicated)

Number of students who received at least one Emergency Financial Aid Grant (unduplicated)

What was the total amount of grants disbursed to students through all HEERF funds?

\$
Average HEERF Amount Awarded

9) Institutional expenditures Provide the total amount of HEERF funds expended during the reporting period on each of the following categories: Providing additional Emergency Financial Aid Grants to students. Amount in (a)(2) dollars, if applicable \$0.00 Amount in (a)(3) dollars, if applicable \$0.00 Amount in (a)(1) institutional dollars \$0.00 Using Emergency Financial Aid Grants to cover student outstanding account balances for costs such as debt forgiveness, room, board, tuition, or fees. Amount in (a)(1) institutional dollars Amount in (a)(2) dollars, if applicable Amount in (a)(3) dollars, if applicable \$0.00 Indirect cost recovery/facilities and administrative costs charged on the grants. Amount in (a)(1) institutional dollars Amount in (a)(2) dollars, if applicable unt in (a)(3) dollars, if applicable \$0.00 \$0.00 Covering the cost of providing additional technology hardware to students, such as laptops or tablets, or covering the added cost of technology fees. Amount in (a)(2) dollars, if applicable \$0.00Amount in (a)(3) dollars, if applicable \$0.00unt in (a)(1) institutional dollars \$0.00 Providing or subsidizing the costs of high-speed internet to students or faculty to transition to an online environment. Amount in (a)(1) institutional dollars Amount in (a)(2) dollars, if applicable Amount in (a)(3) dollars, if applicable \$0.00 \$0.00 \$0.00 Subsidizing off-campus housing costs due to dormitory closures or decisions to limit housing to one student per room; subsidizing housing costs to

reduce housing density; paying for hotels or other off-campus housing for students who need to be isolated; paying travel expenses for students who

int in (a)(3) dollars, if applicable

mount in (a)(3) dollars, if applicable

\$0.00

\$0.00

mount in (a)(2) dollars, if applicable

mount in (a)(2) dollars, if applicable

Subsidizing food service to reduce density in eating facilities, to provide pre-packaged meals, or to add hours to food service operations to

\$0.00

\$0.00

mount in (a)(1) institutional dollars

accommodate social distancing.

Amount in (a)(1) institutional dollars

\$0.00

\$0.00

need to leave campus early due to coronavirus infections or campus interruptions.

Costs related to operating additional class sections to enable social distancing, such as those for hiring more instructors and increasing campus hours of operations.

mount in (a)(1) institutional dollars Amount in (a)(2) dollars, if applicable Amount in (a)(3) dollars, if applicable \$0.00 \$000

\$0.00

Construction, Renovation, and Real Property Projects.

The Consolidated Appropriations Act, 2022 (P.L. 117-103), signed into law by President Biden on March 15, 2022, expanded the allowable uses of funds for IHEs that received funds under the HEERF (a)(2) programs (ALN 84.425J; T84.425K; 84.425L; 84.425M). Specifically, IHEs that received HEERF (a)(2) grant funds now may expend them on the acquisition of real property, renovations, or construction related to preventing, preparing for, and responding to the coronavirus. Before commencing any renovations, construction, or real property projects supported by HEERF (a)(2) grant funds, grantees must receive approval for the project from the Department.

Include in explanatory notes, title(s) of construction, renovation, and real property projects.

mount in (a)(2) dollars, if applicable \$0.00

Purchasing, leasing, or renting additional instructional equipment and supplies (such as laboratory equipment or computers) to reduce the number of students sharing equipment or supplies during a single class period and to provide time for disinfection between uses.

nount in (a)(1) institutional dollars ount in (a)(2) dollars, if applicable int in (a)(3) dollars, if applicable

\$0.00 \$0.00 \$0.00

Purchasing faculty and staff training in online instruction; or paying additional funds to staff who are providing training in addition to their regular job

Amount in (a)(1) institutional dollars \$0.00Amount in (a)(2) dollars, if applicable \$0.00Amount in (a)(3) dollars, if applicable \$0.00

Purchasing, leasing, or renting additional equipment or software to enable distance learning, or upgrading campus wi-fi access or extending open

mount in (a)(1) institutional dollars nt in (a)(2) dollars, if applicable nt in (a)(3) dollars, if applicable \$0.00 \$0.00

Implementing evidence-based practices to monitor and suppress coronavirus in accordance with public health guidelines. Include campus safety and operations activities here. To the extent that campus safety and operations were not evidence-based, describe those activities in the explanatory notes field.

Amount in (a)(1) institutional dollars mount in (a)(2) dollars, if applicable nount in (a)(3) dollars, if applicable \$0.00 \$0.00 \$0.00

Conducting direct outreach to financial aid applicants about the opportunity to receive a financial aid adjustment due to the recent unemployment of a family member or independent student, or other circumstances, described in section 479A of the Higher Education Act of 1965.

mount in (a)(1) institutional dollars nount in (a)(2) dollars, if applicable unt in (a)(3) dollars, if applicable \$0.00 \$0.00 \$0.00

Replacing lost revenue from all sources.

networks to parking lots or public spaces, etc.

Please see the Department's HEERF Lost Revenue FAQs (March 19, 2021) for more information regarding what may be appropriately included in an estimate of lost revenue.

Amount in (a)(1) institutional dollars \$ 0.00 Amount in (a)(2) dollars, if applicable \$0.00\$0.00

Other Uses of (a)(1) Institutional Portion funds.

mount in (a)(1) institutional dollars

\$622,000.00

Other uses of (a)(2) or (a)(3) funds, if applicable.

nt in (a)(2) dollars, if applicable nt in (a)(3) dollars, if applicable \$0.00

\$0.00

Annual Institutional Expenditures for each Program

mount in (a)(1) institutional dollars ount in (a)(2) dollars, if applicable int in (a)(3) dollars, if applicable \$622,000.00 \$0.00 \$0.00

Total of Institutional Annual Expenditures

Amount in all institutional dollars \$622,000.00

Lost Revenue

Estimate how much of the lost revenue reported above came from revenue lost from each of the following sources:

These categories are the categories described in Question 3 of the HEERF Lost Revenue FAQs (March 19, 2021, available at https://www2.ed.gov/about/offices/list/ope/heerflostrevenuefaqs.pdf).

Academic Resources

timated Amount

Unpaid student accounts receivable or other student account debts (including tuition, fees, and institutional

Estimated Amount \$0.00

charges)

Room and board

Estimated Amount \$ 0.00

Enrollment declines. including reduced tuition, fees, and institutional charges

\$ 0.00

Supported research

timated Amount

Summer terms and camps

Estimated Amount \$ 0.00

Auxiliary services sources

Estimated Amount \$0.00

Cancelled ancillary events

\$0.00

Disruption of food service

Estimated Amount \$ 0.00

Dormitory services

Estimated Amount \$0.00

Childcare services

Estimated Amount \$0.00

Use of facilities or venues, including external events such as weddings, receptions, or conferences (other

than facilities associated with sectarian instruction or religious worship)

Total (a)(3) lost revenue funds

Estimated Amount \$0.00

Bookstore revenue

Estimated Amount \$ 0.00

Parking revenue

Estimated Amount \$0.00

\$0.00

Lease revenue

Estimated Amount \$ 0.00

\$0.00

Royalties

Estimated Amount \$ 0.00

Other operating revenue

Estimated Amount \$ 0.00

Total (a)(1) lost revenue funds

Total (a)(2) lost revenue funds

\$0.00

TOTAL LOST REVENUE HEERF

\$0.00

Estimated amounts need to sum to amounts reported

Enrollment - Academic

Provide the unduplicated count of students who were enrolled at least once as a degree/certificate seeking student within the reporting period and their enrollment status at the end reporting period. The three statuses (completed, withdrawn, and still enrolled) need to add up to the total number of students enrolled.

Enrollment status for all degree/certificate-seeking students for the current reporting period

Academic level

UNDERGRADUATE STUDENTS

For students in both undergraduate and graduate categories, classify as a graduate student

Complete the following table for the applicable reporting period

Number of degree/certificate seeking students

Degree/Cert Seeking Students

Number of degree/cert. seeking students who completed a program at your institution

Students Completed 155

Number of degree/cert. seeking students who did not complete but were still enrolled at your institution

Students Did Not Complete 634

Number of degree/cert. seeking students who did not complete and withdrew from your institution

Students Withdrew

Academic level

GRADUATE STUDENTS

 $For students\ in\ both\ under graduate\ and\ graduate\ categories,\ classify\ as\ a\ graduate\ students\ describes a support of the property of the property$

Number of degree/certificate seeking students

Degree/Cert Seeking Students 508

Number of degree/cert. seeking students who completed a program at your institution

158

Number of degree/cert. seeking students who did not complete but were still enrolled at your institution

Students Did Not Complete 317

Number of degree/cert. seeking students who did not complete and withdrew from your institution

Pell grant status (undergraduates only)

PELL GRANT RECIPIENTS

Designate the student as a Pell grant recipient if the student was a Pell grant recipient at any time within the applicable reporting period

Number of degree/certificate seeking students

Degree/Cert Seeking Students 511

Number of degree/cert. seeking students who completed a program at your institution

Number of degree/cert. seeking students who did not complete but were still enrolled at your institution

Students Did Not Complete 399

Number of degree/cert. seeking students who did not complete and withdrew from your institution

Pell grant status (undergraduates only)

NON-PELL GRANT RECIPIENTS

Designate the student as a Pell grant recipient if the student was a Pell grant recipient at any time within the applicable reporting period

Number of degree/certificate seeking students

Degree/Cert Seeking Students 345

Number of degree/cert. seeking students who completed a program at your institution

Number of degree/cert. seeking students who did not complete but were still enrolled at your institution

Students Did Not Complete 235

Number of degree/cert. seeking students who did not complete and withdrew from your institution

Students Withdrew

Enrollment intensity

PART-TIME

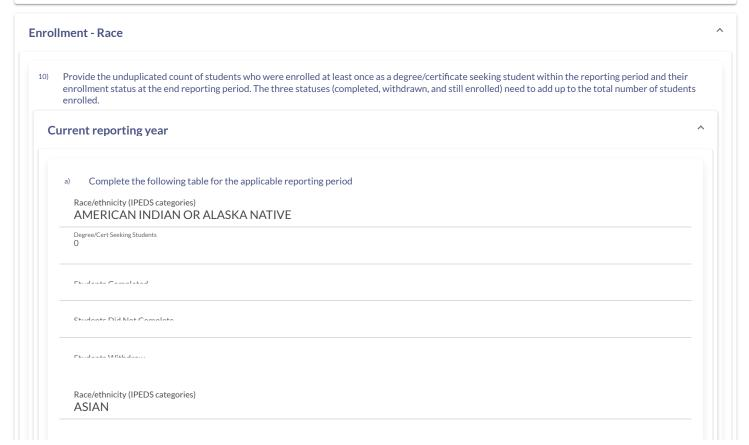
For students who had multiple enrollment intensities, classify as full-time

Number of degree/certificate seeking students

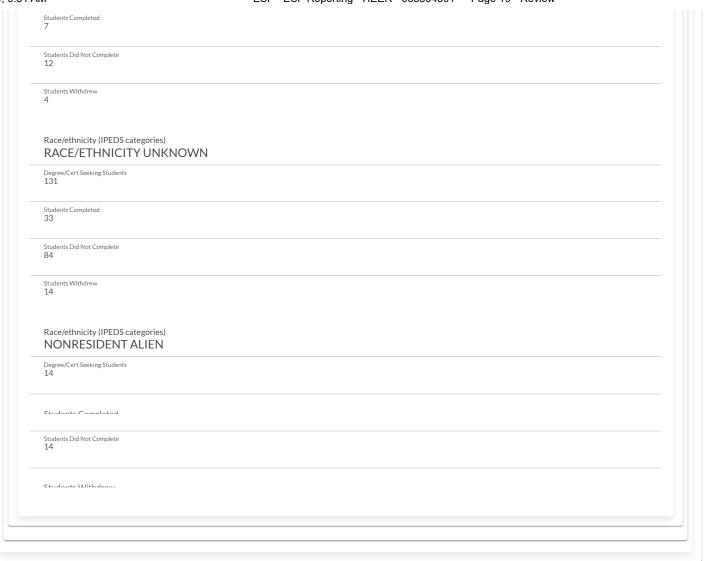
Degree/Cert Seeking Students 374

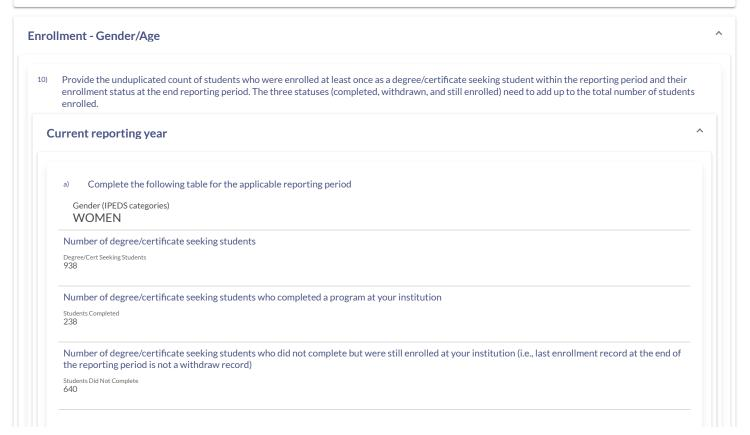
Number of degree/certificate seeking students who completed a program at your institution

Students Completed 124 Number of degree/certificate seeking students who did not complete but were still enrolled at your institution (i.e., last enrollment record at the end of the reporting period is not a withdraw record) Students Did Not Complete 205 Number of degree/certificate seeking students who did not complete and withdrew from your institution (i.e., no completion record and the last enrollment record at the end of the reporting period is a withdraw record) Students Withdrew 45 **Enrollment intensity FULL-TIME** For students who had multiple enrollment intensities, classify as full-time Number of degree/certificate seeking students Degree/Cert Seeking Students 990 Number of degree/certificate seeking students who completed a program at your institution Students Completed 189 Number of degree/certificate seeking students who did not complete but were still enrolled at your institution (i.e., last enrollment record at the end of the reporting period is not a withdraw record) Students Did Not Complete 746 Number of degree/certificate seeking students who did not complete and withdrew from your institution (i.e., no completion record and the last enrollment record at the end of the reporting period is a withdraw record) Students Withdrew 55



36				
Ctdanta Cananlatad				
Students Did Not Complete 36				
Ctudante Withdraw				
Race/ethnicity (IPEDS cate	gories)			
Degree/Cert Seeking Students	ANAMERICAN			
391				
Students Completed 65				
Students Did Not Complete 297				
Students Withdrew 29				
Race/ethnicity (IPEDS cate HISPANIC/LATING				
Degree/Cert Seeking Students 289				
Students Completed 65				
Students Did Not Complete 201				
Students Withdrew				
Students Withdrew 23				
23 Race/ethnicity (IPEDS cate	gories)	ISI ANIDED		
NATIVE HAWAIIA Degree/Cert Seeking Students	gories) N OR OTHER PACIFIC	ISLANDER		
Race/ethnicity (IPEDS cate NATIVE HAWAIIA	gories) N OR OTHER PACIFIC	ISLANDER		
Race/ethnicity (IPEDS cate NATIVE HAWAIIA Degree/Cert Seeking Students 0	gories) N OR OTHER PACIFIC	ISLANDER		
Race/ethnicity (IPEDS cate NATIVE HAWAIIA Degree/Cert Seeking Students 0	N OR OTHER PACIFIC	ISLANDER		
Race/ethnicity (IPEDS cate NATIVE HAWAIIA Degree/Cert Seeking Students 0	N OR OTHER PACIFIC	ISLANDER		
Race/ethnicity (IPEDS cate NATIVE HAWAIIA Degree/Cert Seeking Students 0 Students Completed Race/ethnicity (IPEDS cate	N OR OTHER PACIFIC	ISLANDER		
Race/ethnicity (IPEDS cate NATIVE HAWAIIA Degree/Cert Seeking Students 0 Students Completed Race/ethnicity (IPEDS cate WHITE	N OR OTHER PACIFIC	ISLANDER		
Race/ethnicity (IPEDS cate NATIVE HAWAIIA Degree/Cert Seeking Students O Students Completed Race/ethnicity (IPEDS cate WHITE Degree/Cert Seeking Students	N OR OTHER PACIFIC	ISLANDER		
Race/ethnicity (IPEDS cate NATIVE HAWAIIA Degree/Cert Seeking Students 0 Children Completed Race/ethnicity (IPEDS cate WHITE Degree/Cert Seeking Students 441 Students Completed	N OR OTHER PACIFIC	ISLANDER		
Race/ethnicity (IPEDS cate NATIVE HAWAIIA Degree/Cert Seeking Students 0 Students Completed Race/ethnicity (IPEDS cate WHITE Degree/Cert Seeking Students 441 Students Completed 121 Students Did Not Complete	N OR OTHER PACIFIC	ISLANDER		
Race/ethnicity (IPEDS cate NATIVE HAWAIIA Degree/Cert Seeking Students	N OR OTHER PACIFIC	ISLANDER		
Race/ethnicity (IPEDS cate NATIVE HAWAIIA Degree/Cert Seeking Students 0 Students Completed Race/ethnicity (IPEDS cate WHITE Degree/Cert Seeking Students 441 Students Completed 121 Students Did Not Complete 296	N OR OTHER PACIFIC	ISLANDER		
Race/ethnicity (IPEDS cate NATIVE HAWAIIA Degree/Cert Seeking Students 0 Students Completed Race/ethnicity (IPEDS cate WHITE Degree/Cert Seeking Students 441 Students Completed 121 Students Did Not Complete 296	N OR OTHER PACIFIC gories)	ISLANDER		





Number of degree/certificate seeking students who did not complete and withdrew from your institution (i.e., no completion record and the last enrollment record at the end of the reporting period is a withdraw record)

Gender (IPEDS categories)

Number of degree/certificate seeking students

Degree/Cert Seeking Students 426

Number of degree/certificate seeking students who completed a program at your institution

Students Completed

Number of degree/certificate seeking students who did not complete but were still enrolled at your institution (i.e., last enrollment record at the end of the reporting period is not a withdraw record)

Students Did Not Complete

311

Number of degree/certificate seeking students who did not complete and withdrew from your institution (i.e., no completion record and the last enrollment record at the end of the reporting period is a withdraw record)

Students Withdrew

Age (IPEDS categories)

AGES 25 AND OLDER

Number of degree/certificate seeking students

Degree/Cert Seeking Students 191

Number of degree/certificate seeking students who completed a program at your institution

Number of degree/certificate seeking students who did not complete but were still enrolled at your institution (i.e., last enrollment record at the end of the reporting period is not a withdraw record)

Ct. danta Did Nat Canalata

Number of degree/certificate seeking students who did not complete and withdrew from your institution (i.e., no completion record and the last enrollment record at the end of the reporting period is a withdraw record)

Childonto Withdraw

Age (IPEDS categories)

AGES 24 AND YOUNGER

Number of degree/certificate seeking students

Degree/Cert Seeking Students 602

Number of degree/certificate seeking students who completed a program at your institution

Ct. .danta Camalatad

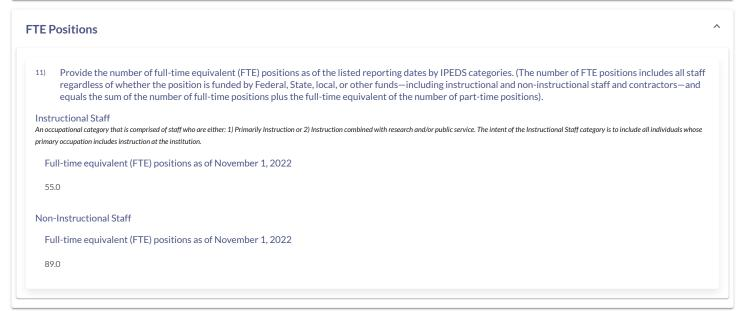
Number of degree/certificate seeking students who did not complete but were still enrolled at your institution (i.e., last enrollment record at the end of the reporting period is not a withdraw record)

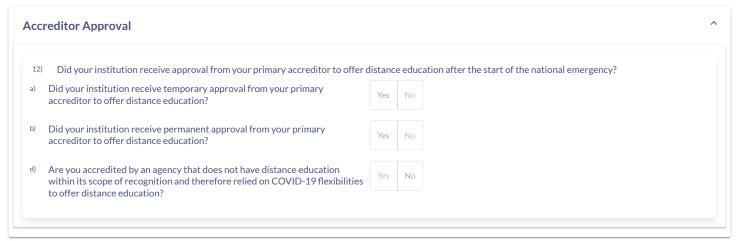
Students Did Not Complete 602

Number of degree/certificate seeking students who did not complete and withdrew from your institution (i.e., no completion record and the last enrollment record at the end of the reporting period is a withdraw record)

C+...d = ...+. \ \ / !.+ l= .d

Number o	f degree/certificate seeking students
egree/Cert Se)	eking Students
Number o	f degree/certificate seeking students who completed a program at your institution
·444. C	
	f degree/certificate seeking students who did not complete but were still enrolled at your institution (i.e., last enrollment record at the end of ing period is not a withdraw record)
r- D;	
	f degree/certificate seeking students who did not complete and withdrew from your institution (i.e., no completion record and the last t record at the end of the reporting period is a withdraw record)
۱۸۱ مفسمال ۱۸۰	





Site Resources

- About the Data
- @ Grantee Help
- **▲** Data Download
- API Documentation
- **■** Glossary
- **ESF** Contacts
- About the Data ② Grantee Help 丛 Data Download La API Documentation 日 Glossary 日 ESF Contacts



www.covid-relief-data.ed.gov

An official website of the Department of Education

Website Policies

Looking for U.S. government information and services? **Visit USA.gov** Looking for U.S. government information and services?**Visit USA.gov**

U.S. Department of Education

Contact Us
1-800-USA-LEARN

Contact Us
1-800-USA-LEARN

U.S. Department of Education