

- I. The library homepage.
 - A. Subject guides for each academic discipline.
 - B. Library catalog: for books, articles, videos etc.
 - C. Library hours. And contact information for the
 - D. Databases A-Z. Full listing of all the databases available through the library.

Citing sources.

Additional Reference

Kev

Databases.

Sources

Key Databases

Key publications.

Key Publications

Citing

Books

Books & catalogs

Legal

Legal resources

Resources

Sources

APA Style Guide

MLA Style Guide



Contact

- B. Select the subject guide covering the area you are researching.
 - 1. Top Left: Online Encyclopedias
 - 2. Top Right: LibGuides. Other online reference sources.

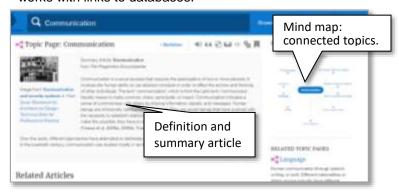
Mahoney Library

Subject guides.


Prisone be aware that the Mahoney Strainy Cournerdy coing a Pick-Coparagram for all books ofte cases

are closed). Fights equid ble to take out a book, CO, or DEO, please con our AdS a Librarian feature or

- 3. Top Right below: Citing Sources
- 4. Center: Left, Key Databases Right, Books
- 5. Below Left: Key publications. Right: Legal resources
- III. Credo. Online Reference collection. Over 900 online reference works with links to databases.

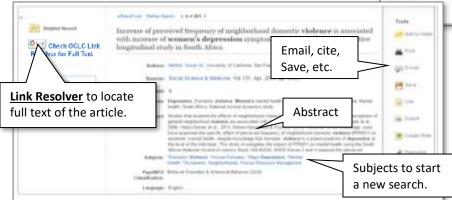


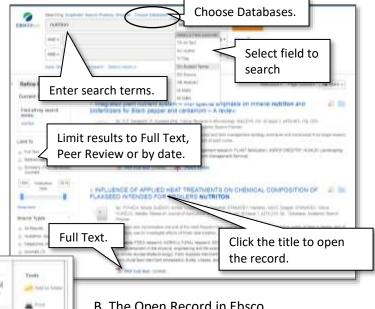
- IV. The online catalogs.
 - A. The results page will list both books and ebooks found for your particular search.



V. Databases in Ebsco

- A. Academic Search Complete: big broad database covering all subjects with full text.
 - 1. Search business databases Business Source Elite or Small Business Ref Center simoultaniously.
 - 2. Select the search you want to do (subject, keyword etc.) and click search.
 - a. Use asterisk (*) as a wildcard for other letters (ie: teen* = teens, teenage, etc.).
 - b. Use quotes ("") to search terms as a phrase (ie: "drug abuse").
 - c. Limit results to a specific data range, or to peer reviewed articles.
 - 3. Databases outside Ebsco: ABI Inform (on ProQuest)





- B. The Open Record in Ebsco.
 - 1. Abstract and subject headings available.
 - 2. Full Text or OCLC Link resolver if available.

eBooks Citation

3. Print, Email, or Cite the record in whatever citation format you use.

VI. Searching for full text

- A. If full text access provided in a database you are in, click on the OCLC Link Resolver link. [5] Link
 - 1. This should take you directly to the article.
- B. If you are searching for full text access to a specific article, click on the Search Articles by *Title* link below the catalog on the home page.
 - 1. On the next screen, enter the article title, the title of the publication, and click search.

Quick Search Menu

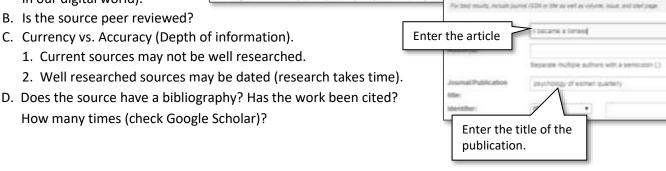
2. If we have full text access to the article, it should appear directly from this search.

VII. Evaluating information.

- A. Know your source (difficult in our digital world).

- D. Does the source have a bibliography? Has the work been cited? How many times (check Google Scholar)?





Socia & elicata 😩 Sournalia 🖹 Articles 🗩 Media 🗎 All Library F

Search College of Saint Elizabeth - Mahoney Library & beyond

Search Articles by Title.

Also Try: Course Reserves | Browns journals by Title | Search Articles by Title