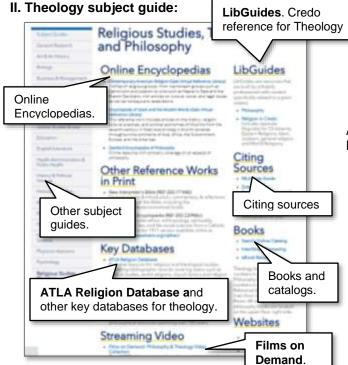
Theology: 2021 library research guide

- I. The New library homepage.
 - A. Subject guides for each academic discipline.
 - B. Quick Search menu: for books, articles, videos etc.
 - C. Course reserves. Books from your instructor.
 - D. Databases A-Z. Full listing of all the databases
 - E. Ask a Librarian Reference services via email.
 - F. Library hours



III. Books.

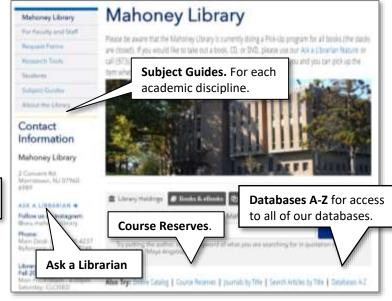
A. Credo Online Reference collection:

Database of reference works

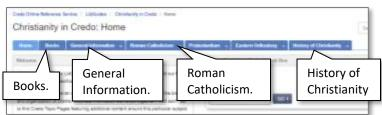
- Over 900 reference works and topic pages covering a wide range of subjects.
- Links to database articles on similar topics.
- B. Circulating collection
 - 1. Over 100,000 books, and over 180,000 ebooks.
 - 2. Borrowing privileges with student ID & barcode.

IV. The online catalog.

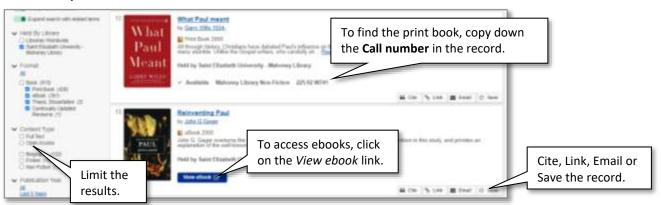
- A. Lists both books and ebooks available.
 - 1. Either a link to the full text for ebooks, or a *Call Number* for print books will be provided.
- B. Search for journals, articles and media here as well.



- A. Click the Subject Guides link on the library homepage.
- B. Select **Theology** from the list of academic disciplines listed on the page.
 - 1. Top left: Online Encyclopedias lists the most authoritative reference sources, like *Contemporary American Religion*.
 - 2. Top Right: LibGuides: Credo Reference
 Top Right below: Citing sources. MLA guide and Zotero, an online citation manager and bibliography generator.
 - 3. Center Left: Databases, such as ATLA Religion Database
 - 4. Right Center: Searching the catalog, Interlibrary loan.
 - 5. Below: Streaming Video and Legal Resources.

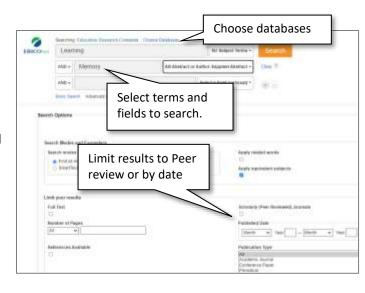




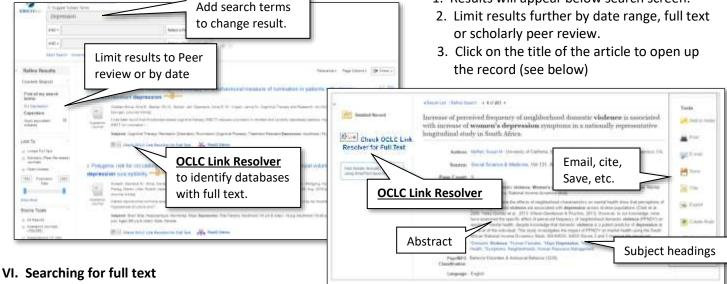


V. Databases

- A. ATLA Religion Database: Premier full text database for education
 - 1. Search other databases such as Religion and Philosophy Collection simultaneously.
 - 2. Select the search you want to do (subject, keyword etc.) and click search.
 - a. Use asterisk (*) as a wildcard for other letters (ie: teen* = teens, teenage, etc.)
 - b. Use quotes ("") to search terms as a phrase (ie: "drug abuse")
 - c. Limit results to a specific data range, or to peer reviewed articles.
 - d. Other databases to try: ProQuest Research Library: Literature & Language
- B. Reviewing results



1. Results will appear below search screen.



Authorisis

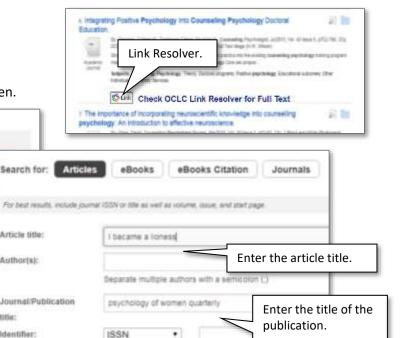
title:

identifier:

A. If full text access is not provided in the database you are in, click on the

OCLC Link Resolver link. [55 Link]

- 1. This should take you to the article.
- B. If you are searching for full text access to a specific article, click on the Search Articles by Title on the opening screen.





- 1. On the next screen, enter the title article title, the title of the journal, and click search.
- 2. If we have full text access to the article it should appear directly from this search.